

## TRANSIC100LP LASER OXYGEN TRANSMITTER

The good nose for oxygen

Gas transmitter

**SICK**Sensor Intelligence.

# TRANSIC100LP: Laser oxygen transmitter Simple, fast and low maintenance

Process parameters are best measured where they are relevant and present in an unaltered state – directly in the process. "In-situ measuring technology" or "Inline measuring" are the phrases used. The process parameters are determined under process conditions.

#### Simple

The TRANSIC100LP is an oxygen transmitter that measures in-situ or "inline". The sensor is designed as a measuring probe. This ensures that the lens system in the transmitter is always optimally aligned and installation is very simple. The measuring task can be implemented with little need for additional technical aids. Costly sampling and gas conditioning can be omitted in many cases.

#### Consistent

The TRANSIC100LP is the consistent implementation of a gas analyzer in the form of a field device: it combines the advantages of oxygen laser spectroscopy with the easy handling of a transmitter. Its transmitter design offers the following:

- Very easy to install
- Uncomplicated transmitter configuration
- · Security with password protection for configuration level
- · Clear connection concept

#### **Fast**

For the operation of the system it is decisive to always have the relevant process parameters in view. Direct measurement in the process is characterized by an extremely low response time. When the flow reaches the sensor of the TRANSIC100LP, the measured value is displayed without any significant delay.

#### Low maintenance

The TRANSIC100LP is based on the measurement principle of Tunable Diode Laser Spectroscopy (TDLS) and is a purely optical sensor. The TRANSIC100LP measures a natural characteristic of the oxygen directly independent of location and time. The measurement is virtually free of temporary drift. The gas transmitter has no mechanical components and is wear-free. Omitting sampling and gas conditioning means no operating or maintenance costs occur. SICK recommends calibration intervals of 12 months. Measurement runs at all times without using any consumables.

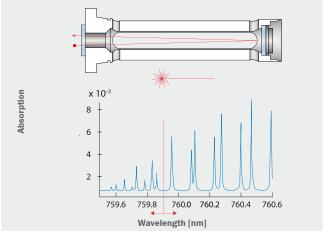


#### With exact laser technology

The TDLS Tunable Diode Laser Spectroscopy is primarily used in high-end gas analyzers and is characterized by its highly selective measurement capability. The oxygen properties are used for  $\rm O_2$  measurement: That means  $\rm O_2$  atoms in the near infrared range are stimulated at specific wavelengths. A laser diode modulates the radiation precisely over an absorption peak. The high-energy radiation transfers energy to the  $\rm O_2$  atoms and the signals becomes weaker. In the measuring probe, the laser beam hits the  $\rm O_2$  atoms and is weakened according to the concentrations of oxygen present there. A receiver measures the intensity of the arriving radiation and accurately determines the absorption. One distinct advantage of laser spectroscopy is it's insensitivity to possible interference. For  $\rm O_2$  in particular, there is no absorption of other gases in the range of sampled absorption peaks.

## Extended application area

The sensor optics can become contaminated in certain processes. Two filters are available to prevent this happening: a stainless steel filter to protect against soiling, and a PTFE filter for use in processes in which smaller particles or droplets can occur. If the process does not permit direct in-situ/inline measurement due to an increased pressure or temperature range, a sample gas cell provides a simple way to implement an extractive installation.



Specific wavelengths at which the TRANSIC100LP measures oxygen selectively



Accessories

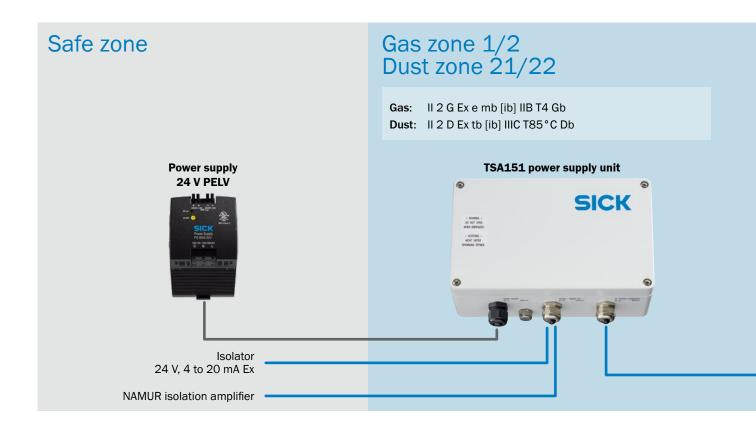
## TRANSIC121LP and TRANSIC151LP: Measuring oxygen in potentially explosive atmospheres

An explosion can only occur when all three elements (fuel, an ignition source and oxidant), referred to as the explosion triangle, are present. The primary explosion protection prevents the simultaneous occurrence of a fuel and an oxidant. If flammable substances cannot be avoided, no oxidants may be present.

The secondary explosion protection describes how to avoid ignition sources. Various applicable laws, standards and regulations have become established throughout the world. For example the European Directive 94/9/EC (European

Commission, 1994) for devices and 1999/92/EC (European Commission, 1999) for operation (ATEX Directive) and the harmonized standards, or NEC 500 and NEC 505 in the USA.

For use in potentially explosive atmospheres, one version of the TRANSIC100LP approved by the Factory Mutual (FM) and one approved according to IECEx/ATEX are available.







## THE GOOD NOSE FOR OXYGEN



#### **Product description**

Measuring the oxygen in the process can be quite simple. The TRANSIC100LP from SICK is the rugged transmitter that uses Tunable Diode Laser Spectroscopy (TDLS) to measure O2 reliably. A technology more common in the world of

high-tech analysis, is now being used in a field instrument: at an attractive price, easy installation, a long life, low maintenance and suitable for use in potentially explosive atmospheres.

#### At a glance

- 02 transmitter based on high-performance laser spectroscopy (TDLS)
- For use in potentially explosive atmospheres (FM, ATEX and IECEx approvals)
- · Measurement directly in-situ or extractive using a sample gas cell (option)
- · Designed for heavy-duty industrial applications
- Compact design and easy to operate
- · Long-term stability
- · No moving parts

#### Your benefits

- Measures in real-time directly in the process
- Easy installation and operation
- Self-diagnostics with maintenance display
- Low requirements for gas conditioning
- Low operating costs: no consumables and no purging gas consumption
- Rugged: reliable measurement even in contaminated gases











#### Additional information

Fields of application
Detailed technical data
Ordering information9
Type code9
Dimensional drawings 12
Connection types

#### → www.mysick.com/en/TRANSIC100LP

For more information, just enter the link and get direct access to technical data, CAD design models, operating instructions, software, application examples and much more.

#### Fields of application

- Monitoring of inert gas blanketing in tanks and vessels
- 0<sub>2</sub> measurement in process gases
- Measurements in potentially explosive atmospheres
- Process monitoring in fermenters and bioreactors
- · Room air monitoring
- Quality monitoring for the production of technical gases
- Replacement of extractive paramagnetic oxygen analyzers and electrochemical cells

#### Detailed technical data

The exact device specifications and performance data of the product may deviate from the information provided here, and depend on the application in which the product is being used and the relevant customer specifications.

#### TRANSIC100LP system

Measured values	$O_2$
Measurement principles	Diode laser spectroscopy (TDLS)
Measuring ranges	
02	0 5 Vol% / 0 100 Vol%
Response time	≤ 10 s
Accuracy	≤ 0.2 Vol%
Zero point drift	± 0.1 Vol% per year
Process temperature	-20 °C +80 °C
Process pressure	800 hPa 1,400 hPa
Ambient temperature	-20 °C +60 °C
Storage temperature	-30 °C +80 °C
Ex-approvals	
IECEx	Sender/receiver unit: II 1/2G Ex ib IIB T4 Gb; II 2D Ex ib tb IIIC T85°C Db Measuring probe: II 1/2G Ex op is IIB T4 Ga; II 2D Ex ib tb IIIC T85°C Db Power supply: II 2G Ex e mb [ib] IIB T4 Gb; II 2D Ex tb [ib] IIIC T85°C Db
ATEX	Sender/receiver unit: II 1/2G Ex ib IIB T4 Gb; II 2D Ex ib tb IIIC T85°C Db Measuring probe: II 1/2G Ex op is IIB T4 Ga; II 2D Ex ib tb IIIC T85°C Db Power supply: II 2G Ex e mb [ib] IIB T4 Gb; II 2D Ex tb [ib] IIIC T85°C Db
NEC/CEC (US/CA)	Sender/receiver unit: Class I, Division 2, Group A, B, C, D, T4 Measuring probe: Class I, Division 1 + 2, Group A, B, C, D, T4
Electrical safety	CE, FM
Enclosure rating	IP 66
Analog outputs	1 output: $0/4 \dots 20 \text{ mA, } 500  \Omega$ 1 output: $0/4 \dots 20 \text{ mA, } 200  \Omega$ Only for ATEX/IECEx version TRANSIC151LP
Digital outputs	1 relay contact: 30 V AC, 1 A / 60 V DC, 0.5 A 1 NAMUR output: Only for ATEX/IECEx version TRANSIC151LP
Interfaces	RS-485 (not for the ATEX/IECEx version) RS-232c (service interface; not for the ATEX/IECEx version) USB (not approved for Ex-applications)
Dimensions (W x H x D)	See dimensional drawings
Weight	± 2.2 kg
Material in contact with media	Stainless steel 1.4404 (AISI 316L), Kalrez $^{\oplus}$ , EPDM, PTFE, SiN, MgF $_2$ , polymer coating
Mounting	Flange for direct installation in the process  Wall-mounting bracket for ambient air measurement  Wall-mounting bracket for measurement with measuring gas cell

## TRANSIC100LP GAS TRANSMITTERS


Electrical connection	
Voltage	24 V DC
	TRANSIC151LP: 21.6 26.4 V
	For ATEX/IECEx version via TSA151 power supply, a PELV power supply is mandatory
Current consumption	500 mA
	TRANSIC151LP 240 mA
Power consumption	≤ 6 W
	TRANSIC151LP ≤ 5.2 W
Corrective functions	Adjustment with ambient air or test gases
Test functions	Contamination check

#### Ordering information

Our regional sales organization will help you to select the optimum device configuration.

#### Type code

#### TRANSIC111LP




- [1] With certificate for oxygen service
- [2] For use in clean gas only or with a sample cell
- [3] Not selectable for the O2 measuring range 0 ... 100 vol.-%. Not recommended for wet gas near dew point.
- [4] Can be reconfigurated in the field
- [5] Factory setting: 0 ... 25 vol-% 02
- [6] Can be reconfigurated in the field (requires a serial interface and a terminal program on PC)
- [7] Selectable only for the output range of 4 ... 20 mA
- [8] Factory setting: 10 vol-% 02
- [9] PTFE filter for reference gas inlet recommended

#### TRANSIC121LP



- [1] For use in clean gas only or with a sample cell
- [2] Not recommended for wet gas near dew point
- [3] Can be reconfigurated in the field
- [4] Maximum O2 concentration: 25 vol.-% (higher concentrations are not covered by the FM standards)
- [5] Can be reconfigurated in the field (requires a serial interface and a terminal program on PC). Reconfiguration should be done only in a non-hazardous area!
- [6] Selectable only for the output range of 4 ... 20 mA
- [7] Factory setting: 10 vol-% 02
- [8] Cable gland usable only in the USA according to FM approval
- [9] PTFE filter for reference gas inlet recommended

#### TRANSIC151LP



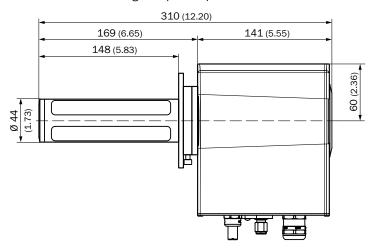
- [1] For use in clean gas only or with a sample cell
- [2] Not recommended for wet gas near dew point
- [3] Can be reconfigurated in the field
- [4] Maximum O2 concentration: between 5 vol.-% and 25 vol.-%. Factory setting: 0 ... 25 vol.-% O2
- [5] Can be reconfigurated in the field (requires a serial interface and a terminal program on PC). Reconfiguration should be done

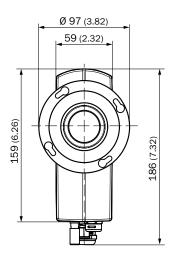
only in a non-hazardous area!

- [6] Selectable only for the output range of 4  $\dots$  20 mA
- [7] Factory setting: 10 vol-% 02
- [8] For connection between transmitter and power supply TSA151 only SICK Ex i cabel have be used
- [9] PTFE filter for reference gas inlet recommended
- [10] Connection to PC should be done only in a non-hazardous area! Use SICK service interface cables only.
- [11] Do not operate TRANSIC151LP transmitter without TSA151 power supply!

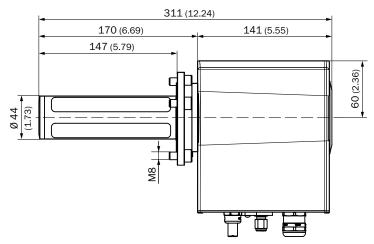
#### Dimensional drawings (Dimensions in mm (inch))

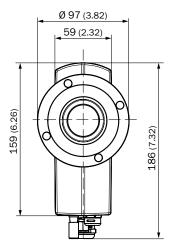
TRANSIC100LP with flange adapter for process measurements below 0.5 bar



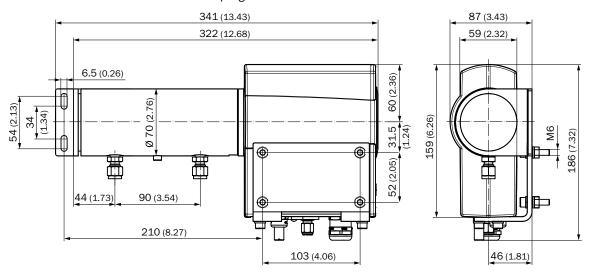


#### TRANSIC100LP with flange adapter PN10

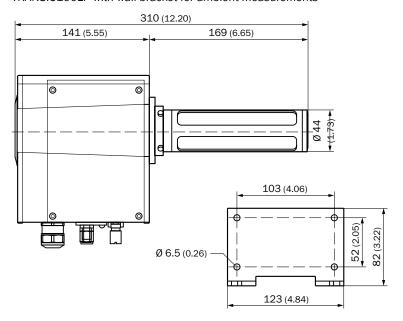


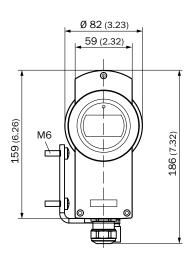


#### TRANSIC100LP with wall bracket and sample gas cell

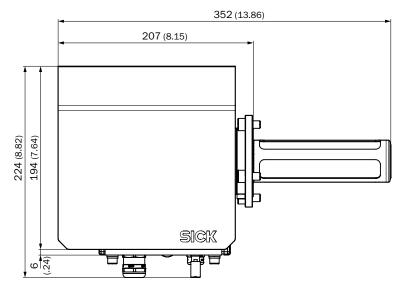


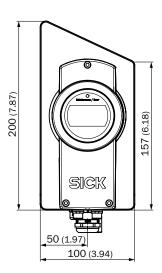
#### TRANSIC100LP with wall bracket for ambient measurements



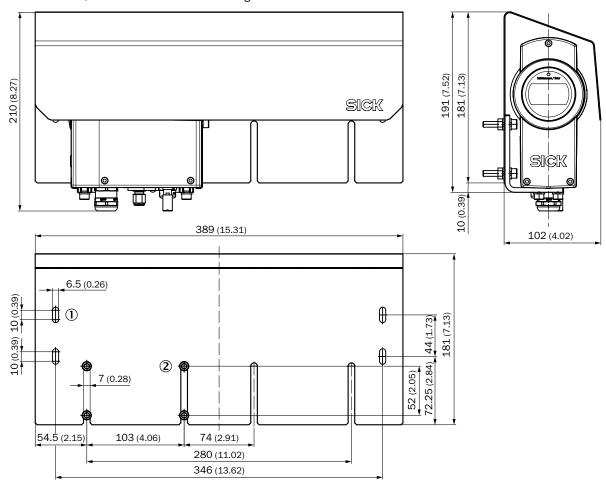


#### TRANSIC100LP, weather hood for flange mounting



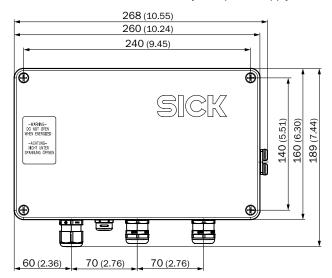


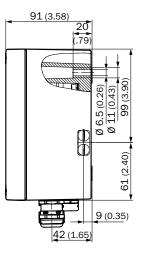
#### TRANSIC100LP, weather hood for wall mounting

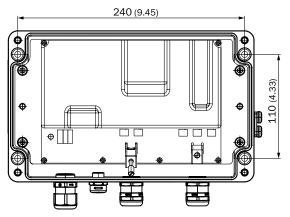


- ① Mounting holes for transmitter bracket
- ② Mounting slots for wall mounting bracket

#### TRANSIC151LP, TSA151 intrinsically safe power supply

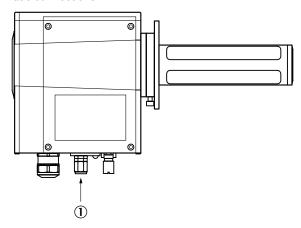


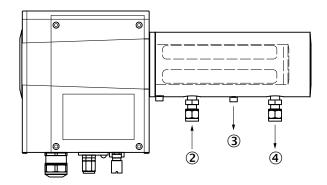




## Connection types

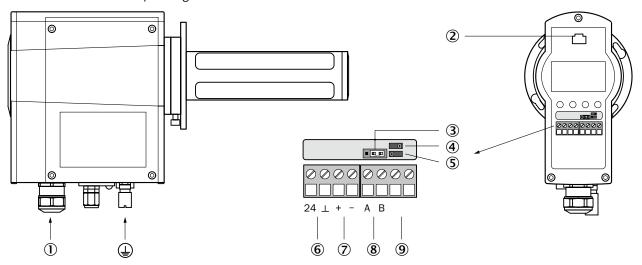
#### Gas connections





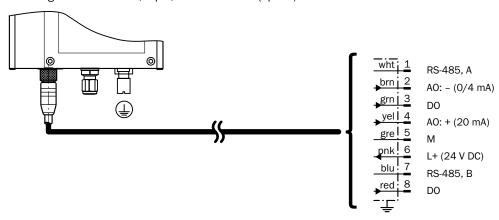
- ① Optional inlet for reference gas (Swagelok, 6 mm)
- ② Gas inlet (Swagelok, 6 mm)
- $\ensuremath{\mathfrak{3}} \ensuremath{\text{Condensate outlet}}$
- ④ Gas outlet (Swagelok, 6 mm)

#### Electrical connections and pin assignment



- ① Cable gland
- ② RS-232, service interface (RJ45)
- 3 Jumper for RS-485 termination
- 4 RS-485 termination: activated
- ⑤ RS-485 termination: de-activated
- 6 Power supply U<sub>In</sub>: +24 V DC, 0 V (GND)
- 7 Analog output I<sub>Out</sub>: +, -
- ® RS-485 connections: A, B
- 9 Digital output: alarm

#### Pin assignment connector, 8-pin, M12 with cable (option)



## WWW.MYSICK.COM - SEARCH ONLINE AND ORDER

Search online quickly and safely - with the SICK "Finders"



**Product Finder:** We can help you to quickly target the product that best matches your application.

**Applications Finder:** Select the application description on the basis of the challenge posed, industrial sector, or product group.

**Literature Finder:** Go directly to the operating instructions, technical information, and other literature on all aspects of SICK products.

Efficiency - with the E-Commerce-Tools from SICK



#### Find out prices and availability

Determine the price and possible delivery date of your desired product simply and quickly at any time.

#### Request or view a quote

You can have a quote generated online here. Every quote is confirmed to you via e-mail.

#### Order online

You can go through the ordering process in just a few steps.

### FOR SAFETY AND PRODUCTIVITY: SICK LIFETIME SERVICES

SICK LifeTime Services is a comprehensive set of high-quality services provided to support the entire life cycle of products and applications from system design all the way to upgrades. These services increase the safety of people, boost the productivity of machines and serve as the basis for our customers' sustainable business success.





## **Consulting & Design**

Globally available experts for cost-effective solutions



#### **Product & System Support**

Fast and reliable, by telephone or on location



#### **Verification & Optimization**

Checks and recommendations for increased availability



#### **Upgrade & Retrofits**

Uncovers new potential for machines and systems



### **Training & Education**

Employee qualification for increased competitiveness

## SICK AT A GLANCE

SICK is a leading manufacturer of intelligent sensors and sensor solutions for factory, logistics, and process automation. With more than 6,000 employees and over 40 subsidiaries worldwide, we are always close to our customers. A unique range of products and services creates the perfect basis for controlling processes securely and efficiently, protecting individuals from accidents and preventing damage to the environment.

We have extensive experience in various industries and understand their processes and requirements. With intelligent sensors, we can deliver exactly what our customers need. In application centers in Europe, Asia and North America, system solutions are tested and optimized in accordance with customer specifications. All this makes us a reliable supplier and development partner.

Comprehensive services round out our offering: SICK LifeTime Services provide support throughout the machine life cycle and ensure safety and productivity.

For us, that is "Sensor Intelligence."

#### Worldwide presence:

Australia, Austria, Belgium/Luxembourg, Brazil, Czech Republic, Canada, China, Denmark, Finland, France, Germany, Great Britain, Hungary, India, Israel, Italy, Japan, Mexico, Netherlands, Norway, Poland, Romania, Russia, Singapore, Slovenia, South Africa, South Korea, Spain, Sweden, Switzerland, Taiwan, Turkey, United Arab Emirates, USA

Please find detailed addresses and additional representatives and agencies in all major industrial nations at: www.sick.com

